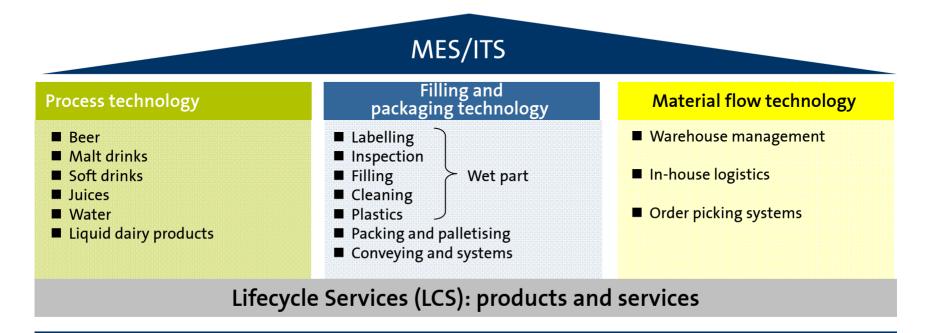


Conference Call January — September 2014 October 23, 2014



KRONES fulfil the complete demand of the customers



KRONES' clear strategic alignment as a systems supplier continues to apply without restriction.

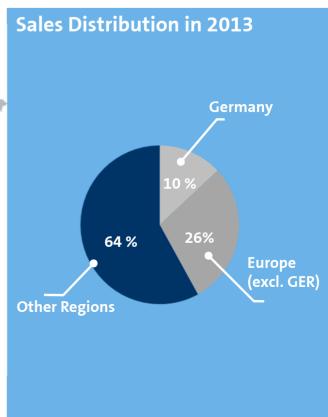
Objective: Offer products for the complete supply chain of the customer as a "one-stop shop" and optimize the TCO of the customer



KRONES is established in all regions

KRONES worldwide

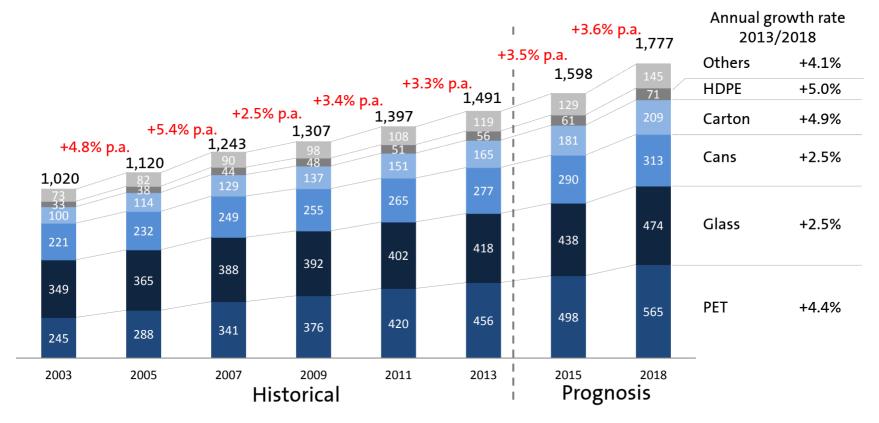






Development of primary packaging 2003-2018 Market development

Beverage packaging in billion units



The use of PET has grown considerably over the last few years and will continue to be the dominant packaging in the future. The use of glass and cans will also continue to rise, but not to the same extent.



Highlights Q3/2014

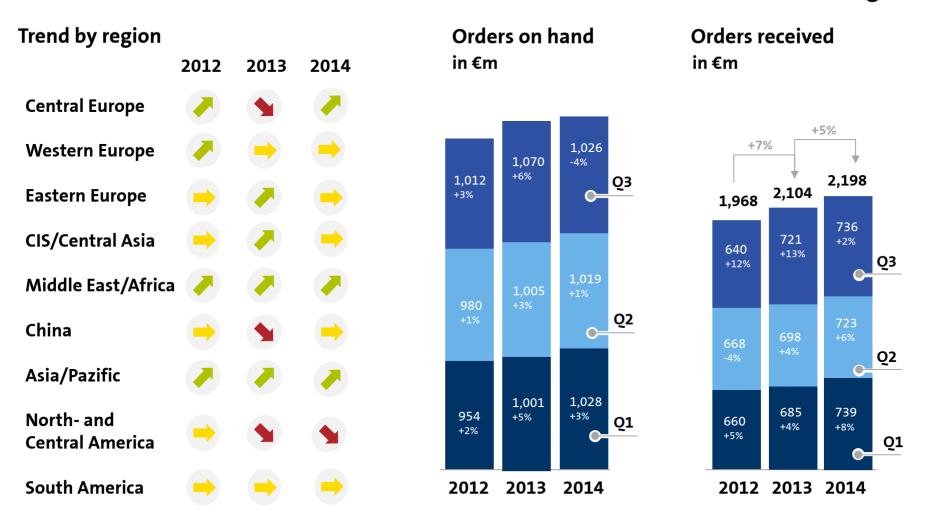
KRONES' value strategy program is working

- Revenue up 6.5 % to € 2,164.4 million at the end of nine months
- Krones further improves profitability
- EBT margin climbs from 5.8 % to 6.3 %
- Krones streamlines Kosme Italy´s portfolio

KRONES is optimistic about achieving its targets for 2014



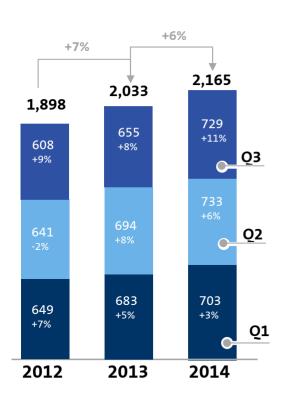
With an increase of 4,5 % in orders received KRONES is in line with the targets





Sales are increasing after 9 months by 6,5 %

Sales Q1 – Q3



Sales per Region (in €m)

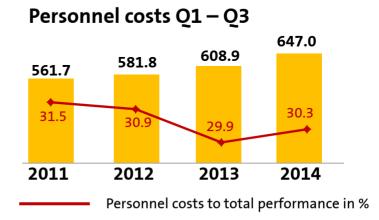
Germany	189.2	8.7 %
Central Europe	70.5	3.3 %
Western Europe	366.2	16.9 %
Eastern Europe	62.0	2.9 %
CIS and Central Asia	89.8	4.1 %
Middle East/Africa	272.6	12.6 %
Asia/Pacific	409.8	18.9 %
China	213.8	9.9 %
South America/Mexico	302.8	14.0 %
North America	187.7	8.7 %
Σ	2,164.4	100.0 %



EBT-Margin is increasing significantly because of higher productivity



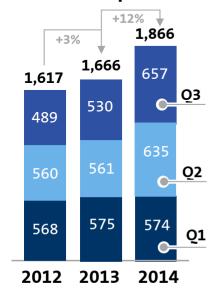




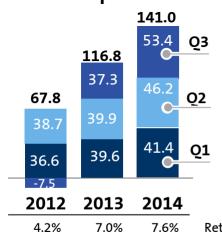


Product filling and packaging: cost efficiency program increases margin

Sales development



EBT development







Key Topics 2014

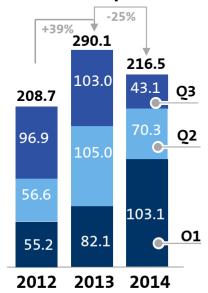
- Taking our LCS business further into the regions
- Reducing costs now to offset future cost increases
- Increasing modular production of dry end equipment
- Buying globally and benefit from low-cost countries
- Putting our new in-house logistics concept to work

Mid term targets: Growth 4 – 6%, EBT Margin 8%

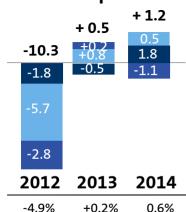


Process technology: Sales development is not satisfactory

Sales development



EBT development



Key Topics 2014

- Expansion of the component business
 (Operational start of Evoguard in 2014 and Acquisition of HST Homogenizers)
- Extension of the product portfolio to include process technology for non-alcohol products
- Local structure of services for turnkey projects
- Mid-term Intralogistic strategy in evaluation

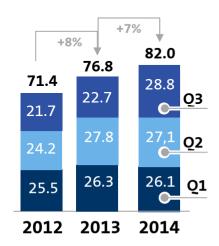
Mid term targets: Growth 8 – 10%, EBT Margin 4%



Return on Sales 9 months

KOSME: Restructuring provision results in a negativ EBT

Sales development



Achievements 2013

- Long term strategy evaluated
- Kosme will be long term part of the product strategy

Measures 2014

- Cost reduction program
- Headcount reduction program
- Product portfolio optimisation

Mid term targets: Flexible Infrastructure, EBT Margin 3%

EBT development



Return on Sales 9 months

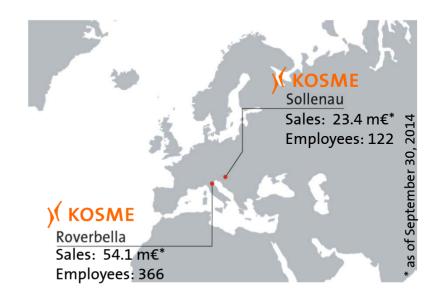


KOSME status

Root cause analysis, KOSME Italy

- The product mix has experienced a critical development
- Packing technology has declined in terms of profitability far more than other product groups
- Revenues in single machines are declining compared to revenues in lines
- Increase in personnel costs significantly higher than increase in turnover







KOSME status

The following principle measures are the result of this analysis

- Termination of packing technology
- Personnel reductions in packing technology
- Tightening of management structure
- Additional turnover in labelling technology
- Expansion of sales and quotation structure
- Plan of measures for additional cost reductions

The most significant measure by far is to cut 115 - 140 jobs





KOSME status

Summary of measures and their effects



69 million € sales

Employees

Permanent employees:

384

Loan workers: 73

Business concept

- Individual machines and lines
- Labelling technology
- Filling technology
- Dry section
- Conveyor



- 1 Forecast 2014
- 2 Restructuring costs
- 3 Performance programme
- 4 Material cost reduction
- 5 Higher sales = profit contribution
- 6 Saving in personnel costs
- **7** Effects from 2015 in 2016



54 million € sales

Employees

Permanent employees: 250

Loan workers:

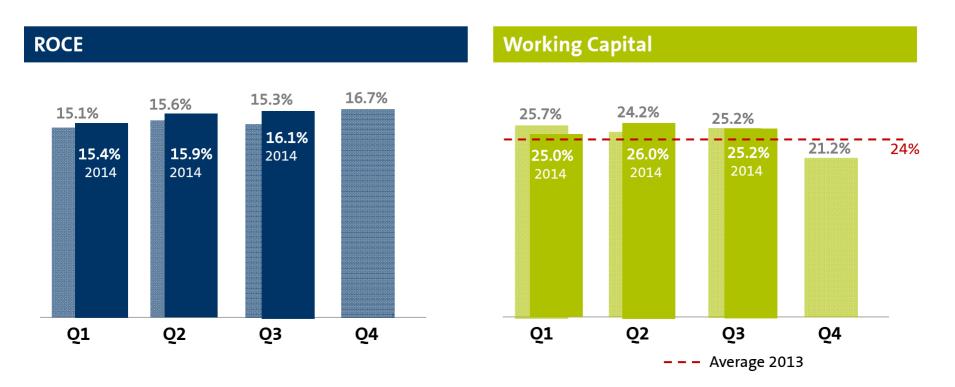
20

Business concept

- Individual machines and lines
- Labelling technology
- Filling technology



ROCE improved again



KRONES generated a ROCE of 16.1 % which is in line with full year targets Working Capital was 25.2% (average 24.5%)



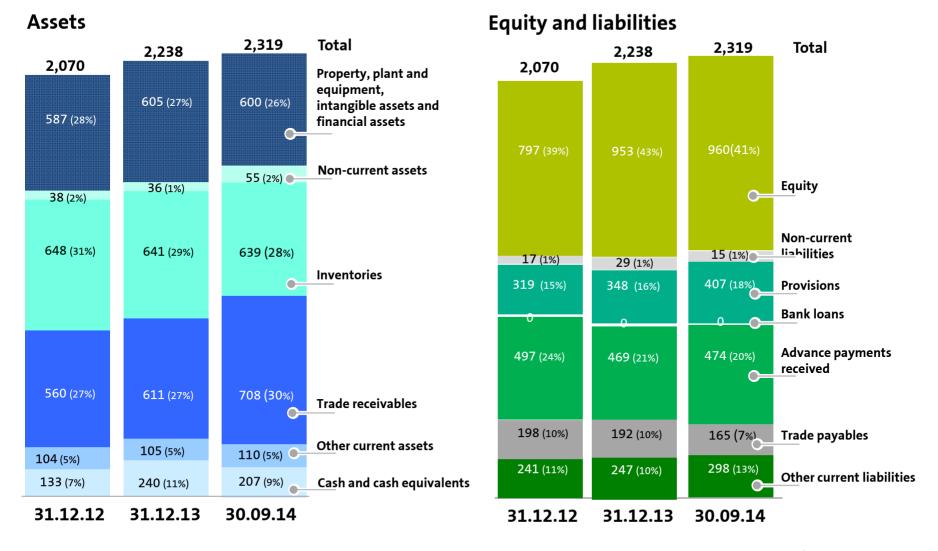
Free Cash Flow has further improved in Q1 – Q3 2014

Earnings before tax	in €m
+/- non-cash expenses and income	in €m
+/- change in Working Capital	in €m
+/- other (mainly tax payments)	in€m
Cash flow from operating activities	in€m
+/- Capex, mainly intangible Assets and property, plant and equipment	in €m
+/- other	in €m
Free cash flow	in €m
+/- Financing activities and other	in€m
Net change in cash	in€m
Cash at the end of the period	in€m

Q1-Q3 2014	Q1-Q3 2013
136.7	117.1
128.9	126.7
-161.1	-229.7
-24.6	-19.0
79.9	-4.9
-49.6	-57.7
0.1	0
30.4	-62.6
-63.2	51.5
-32.8	-11.1
207.1	121.8



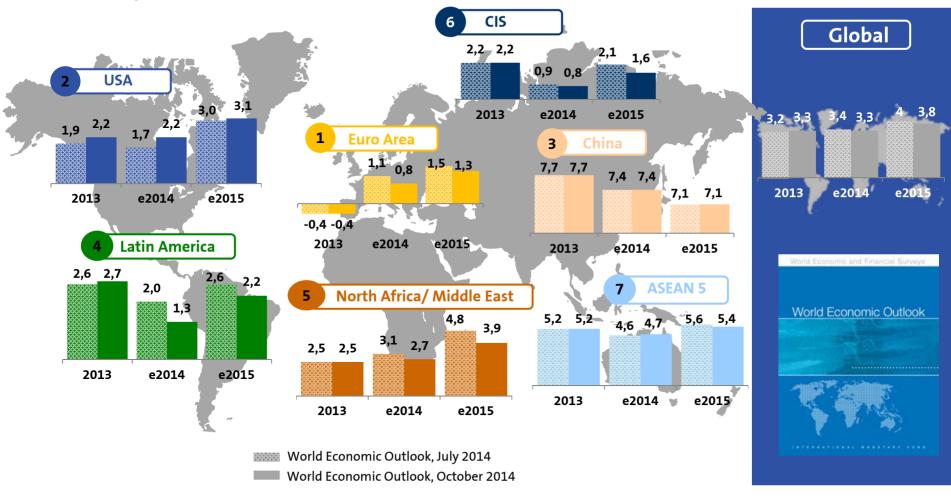
Balance sheet in € million






Economic Development by Region

GDP Development 2013 – 2015 (October 2014)



Global GDP growth for 2014 is stagnating at prior year level: The decrease in GDP growth in Latin America, CIS and China is mainly compensated by an increase in GDP growth in the Euro Area (Germany).

Targets for 2014 confirmed



In 2014, KRONES will focus even further on the value strategy for profitable growth.

KRONES is optimistic to achieve the three targets:

- Revenue growth of 4%
- EBT Margin of around 6.2%
- **ROCE above 16%**





Thank you!

Financial calendar

Interim report 30.04.2015

as per March 31th 2015 and Annual Report 2014

Annual General Meeting 17.06.2015

(Neutraubling)

Interim report 23.07.2015

as per June 30th 2015

Interim report 22.10.2015

as per September 30th 2015



Olaf Scholz Head of Investor Relations and International Group Accounting

Phone +49 9401 / 70-1169 olaf.scholz@krones.com



Disclaimer

This investor presentation contains forward-looking statements that are based on current estimates, forecasts and assumptions made by KRONES AG management to the best of its knowledge and other information currently available to KRONES AG.

The forward-looking statements of this presentation are by their very nature subject to various known and unknown risks, uncertainties and other factors, the non-occurrence or occurrence of which could cause material differences in future results of operations, financial situation, development or performance of KRONES AG. Factors that could cause such differences include but are not limited to changes in political, business, economic and competitive environment, effects of future legal and legislative issues, fiscal, and other regulatory measures, foreign exchange rate fluctuations, interest rates, the availability of financing, developments in raw material and personnel costs, launches of competing products or services, poor acceptance of new products or services, and changes in business strategy.

KRONES AG does not intend and does not assume any liability whatsoever to publicly update or revise any forward-looking statements or other information contained in this presentation as a result of new information, future events or otherwise. No representation or warranty, express or implied, is made by KRONES AG and/or its management with respect to the fairness, completeness, correctness, reasonableness, or accuracy of any information, facts, expectations or opinions contained herein. Neither KRONES AG nor any of its affiliates, representatives or advisors shall have any liability whatsoever (in negligence or otherwise) for any losses or damages arising from any use of this presentation or its content or otherwise arising in connection with the statements given herein.

